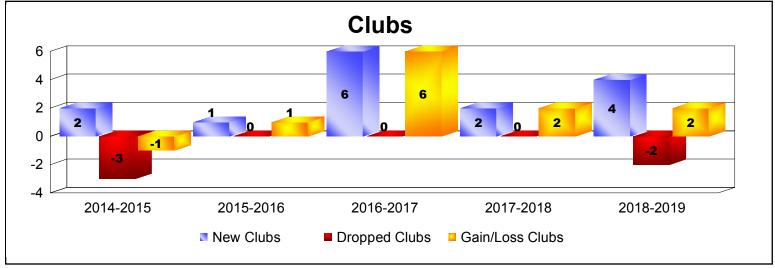
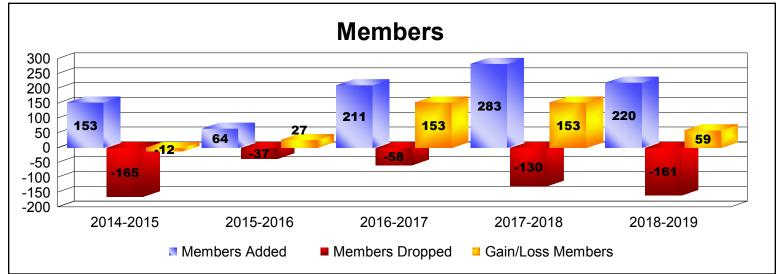
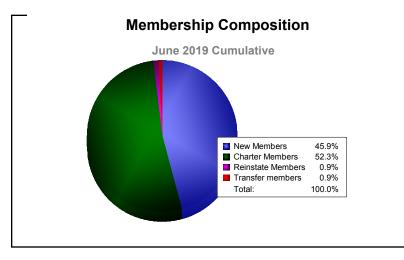
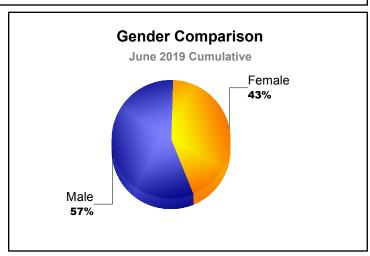
District 301A3 As of June 2019 Cumulative

Year	New Clubs	Dropped Clubs	Gain/ Loss Clubs	New Members	Charter Members	Reinstate Members	Transfer Members	Total Member Added	Total Members Dropped	Gain/ Loss Members
2014-2015	2	-3	-1	100	50	2	1	153	-165	-12
2015-2016	1	0	1	43	21	0	0	64	-37	27
2016-2017	6	0	6	77	133	1	0	211	-58	153
2017-2018	2	0	2	207	61	3	12	283	-130	153
2018-2019	4	-2	2	101	115	2	2	220	-161	59
Average	3	-1	2	106	76	2	3	186	-110	76









MBR0065 Page 1 of 1 10/3/2019 3:10:58PM